

Winnebago County Health Department COVID-19 Weekly Data Summary

November 18, 2022

***Please Note: The Data Summary will not be published next week due to Thanksgiving. The next Data Summary will be published Decmeber 2.

COVID-19 WEEKLY SNAPSHOT FOR WINNEBAGO COUNTY

Community Level:

LOW

No change in level since 8/18/22

Cases per Day (7-Day Average):

28

+1 cases on avg. since 11/9/22

Hospitalizations in Fox Valley:

11

-7 patients since 11/9/22

Key Points:

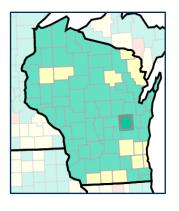
- Community Level is LOW.
- General recommendations (click each statement for more information):
 - #KnowBeforeYouGo Test before going to group events to help protect others.
 - o Get tested if you are ill or suspect exposure.
 - Telehealth Services are now available! Eligible individuals can receive free treatment after getting tested via video chat or phone. <u>Please visit the DHS</u> website for more information.
 - Vaccinate or get your booster if you are eligible.
 - The updated booster is <u>now available for those 5 and older</u>.
 - Find additional information and vaccination locations at www.wcvaccine.org.
 - o <u>If you are at high risk for severe illness, speak with your health care provider about</u> precautions you can take.
 - Consider wearing a mask if you are in contact with someone who is high risk.

Updated Bivalent Booster now available for anyone 5 years and older!



WINNEBAGO COUNTY CDC COMMUNITY LEVEL

Winnebago County's CDC Community Level is LOW



Community Recommendations:

- Get tested if you have symptoms or were exposed. Stay home if you are sick and waiting for results.
- Test before you go to a group gathering to help protect others.
- Get vaccinated. Staying up to date on your COVID-19 vaccines is the best thing you can do, no matter the community level.

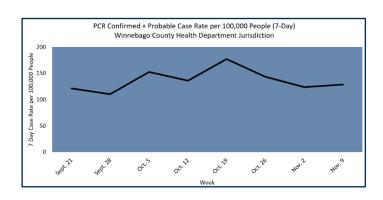
Current Community Level Metrics for Winnebago County:

- Case rate per 100,000 population: 126.81
- New COVID-19 admissions per 100,000 population: 5.9
- % staffed inpatient beds, patients with confirmed COVID-19: 4.5%

Find additional information about Community Level on our website.

7 DAY CASE RATE FOR PCR CONFIRMED + PROBABLE CASES

WINNEBAGO COUNTY HEALTH DEPARTMENT JURISDICTION



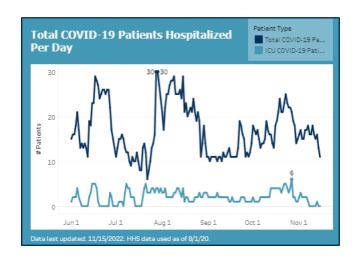
128.8 Cases per

Cases per 100,000 people 123.6

Previous week



HOSPITALIZATIONS IN FOX VALLEY HERC REGION



11

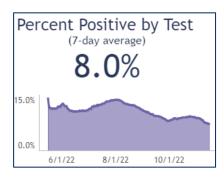
Number of patients hospitalized

18

Previous week



PERCENT POSITIVITY FOR WISCONSIN (PAST 7 DAYS)



8.0%

Percent

Positivity

current week

8.9%

Percent

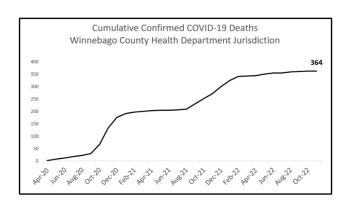
Positivity

previous week



Click here for testing locations in Winnebago County.

NEW DEATHS OCCURING IN THE PAST 4 WEEKS



364
Total deaths in our jurisdiction

Deaths in the past 4 weeks

Additional COVID-19 Information:

WCHD COVID-19 Webpage

COVID-19 Vaccination Locations and Resources

Weekly Data Summaries

Situation Update

WI DHS COVID Data

Vaccination Data

Isolation Guidance

CDC Guidance: Schools & Child Care Programs

CDC Variant Tracker

COVID-19 Testing Locations and Resources

CDC Community Level

New York Times Winnebago County Data

Wastewater Surveillance Data

Telehealth Appointments

Staying up to date with COVID-19 <u>vaccines</u>, getting <u>tested</u> if you have symptoms or were <u>exposed</u>, and <u>isolating</u> if infected continue to be important tools in reducing spread of the virus.

Questions? Call the Public Health Hotline at 920-232-3026.